

SmartSec Solutions Limited
Our Gender Pay Gap Report

Published April 2023

Contents

| 1 About us | 3 |
|---|---|
| 2 Introduction and Gender Pay Gap Reporting | 4 |
| 3 Reporting Measures – Gender Pay Gap | 5 |
| 4 Reporting Measure – Bonus Report | 6 |
| 5 Reporting Measure – Employees by Pay Quartile | 7 |
| 6 Report Findings | 8 |

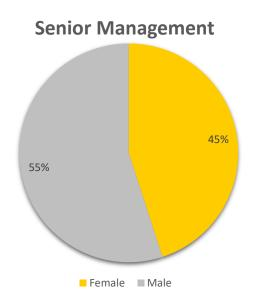


About Us:

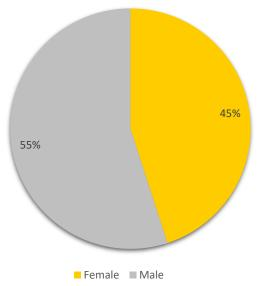
SmartSec Solutions Ltd are a leading providing in the security and reception industry. Offering a full suite of protection and management services in bespoke packages, we are the preferred security provider for prestige properties in Central London and the City of London. We were established with a clear and defined vision; to offer our clients an outstanding and unrivalled personalised service. We operate in all parts of England, with a strong focus within London and the Home Counties and are particularly active in the City of London where we are proud to have a very distinguished client list.

Coupled with our sister company Just Reception, we are able to offer high standards of Security, Reception and Front of House services to our clients.

Figures below as of 01.04.2022



Gender Accross Company





I confirm that our data has been calculated according to the requirements of the Equality Act 2010 (Gender Pay Gap Information) Regulations 2017.

Munn Shad

Fawad Ahmad - Director



I confirm that our data has been calculated according to the requirements of the Equality Act 2010 (Gender Pay Gap Information) Regulations 2017.

Leyre Martinez Moreno – Human Resources Manager

Introduction:

SmartSec Solutions Ltd is committed to ensuring all staff employed are treated fairly and equally. We understand fairness and opportunity are at the heart of equal treatment, therefore all staff are presented with the same options throughout their employment. With heavy investment into training and staff development, SmartSec Solutions Ltd are committed to ensuring the gap between gender pay within the security industry is minimalised. The security and reception industry are an extremely diverse, both in gender and background. This report will set out details of our gender pay gap for the business and the actions we are/will be taking to address any issues with our Gender Pay Gap.

Gender Pay Gap Reporting:

Under the Equality Act 2010 (Gender Pay Gap Information) Regulations 2017, organisations with 250 employees or above are now obligated to report their gender pay gap information. The general purpose for this reporting is to ensure transparency due to increased demand with regulators. Gender Pay is different from Equal Pay, where Equal Pay is where a person of one gender, receives a lower pay than the other gender for carrying out the same or similar job. Gender pay is the difference between the average earnings of male and female over a certain time.

The gender pay gap reporting measures:

The difference between the mean hourly rate of pay of male Mean gender pay gap full-pay relevant employees and that of female full-pay relevant The difference between the median hourly rate of pay of male Median gender pay gap full-pay relevant employees and that of female full-pay relevant The difference between the mean bonus pay paid to male Mean bonus gap relevant employees and that paid to female relevant employees The difference between the median bonus pay paid to male Median bonus gap relevant employees and that paid to female relevant employees The proportions of male and female relevant employees who **Bonus proportions** were paid bonus pay during the relevant period The proportions of male and female full-pay relevant employees Quartile pay bands in the lower, lower middle, upper middle and upper quartile pay

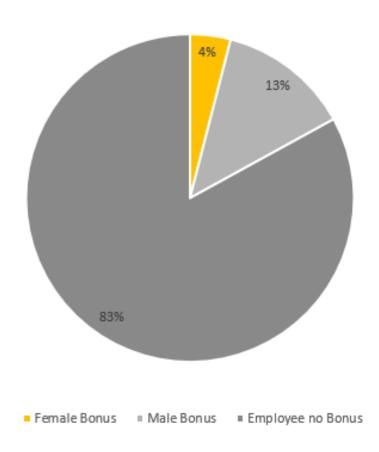
This report will be available through the Direct Gov website and <u>www.smartsecsolutions.com</u>. The number of staff members SmartSec holds at the point of reporting is 342.

Gender Pay Gap Report

Hourly Rate of Pay – Mean -2.93%

Hourly Rate of Pay – Median -0.08%

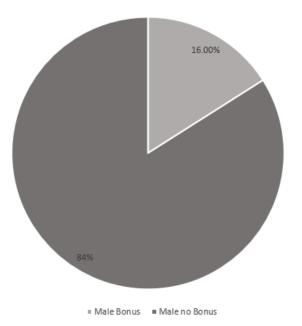
Bonus Breakdown



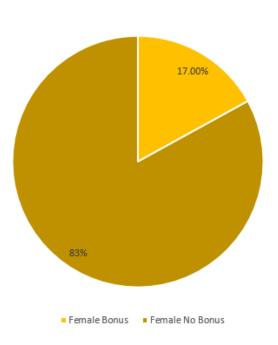
Bonus Report







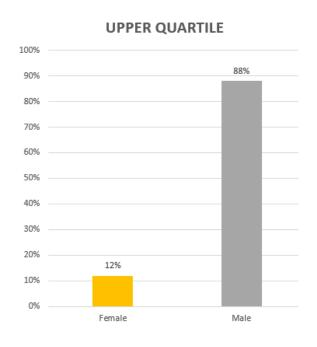
Bonus Breakdown Female

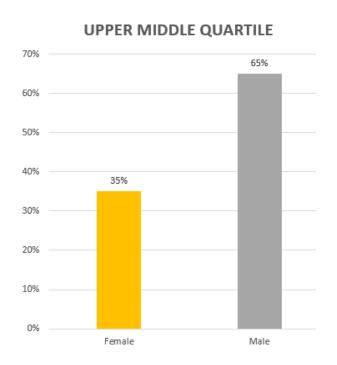


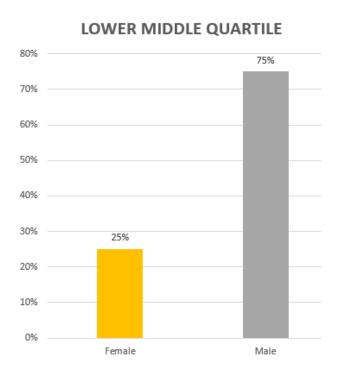
Difference in mean bonus pay -13.12%

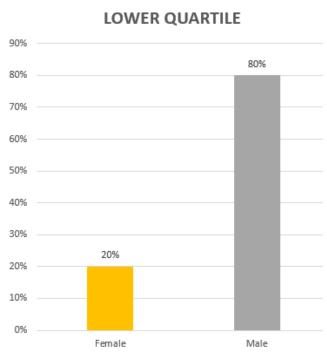
Difference in median bonus pay 0%

Employees by Pay Quartile









Report Breakdown

| | MEAN | MEDIAN |
|------------------|---------|--------|
| Gender Pay Gap | -2.93% | -0.08% |
| Gender Bonus Gap | -13.12% | -0% |

| | WOMEN | MEN |
|-----------------------|-------|-----|
| Upper Quartile | 12% | 88% |
| Upper Middle Quartile | 35% | 65% |
| Lower Middle Quartile | 25% | 75% |
| Lower Quartile | 20 % | 80% |

Bonus Breakdown

16%

Of male received a bonus

17%

Of female received a bonus

Report Findings

The negative figures related to the hourly rate of pay mean and median shown in this Gender Pay Gap report, indicates that a higher and consistent rate of pay is in favour of the female population within the organization. These findings could be explained as a result of the higher pay rate, position specific. Salaries for Front of House positions are on average £12.27 per hour, while Front Line Security Officer salaries average £11.92 per hour. SmartSec Solutions' Front of House team consist of 86% female members as opposed to 14% of male members, which could explain the negative figures in favour of the female population. Bonus figures are consistent with the rate of pay,



where female employees received a larger amount of bonus pay, compare to males. However, the percentage of female and male who received bonus it is practically the same. Nevertheless, is worth noting that the median



percentage of bonus equals to 0%, which indicates the distribution of bonuses are of a similar value. Pay quartiles, although still dominant by male numbers, indicate that majority of female employees are concentrated within the upper and middle upper quartile. While male still dominate all the quartiles, this result can be ascribed to the larger number of male employees within the company.

In summary the report indicates that there is a slight disparity in favour of female employees in terms of employee salary. It also shows that the majority of female employees rank between the upper and upper middle pay quadrants. Bonus pays were significantly slightly within the female population and the percentage of bonuses awarded to female and male employees were almost on par.

Addressing the challenge:

SmartSec Solutions continuously engage with clients to ensure rates of pays for Security Officers are in line with the current London Living Wage or above, when entering tenders. We hope this will allow our Security Officers to join our organisation with a high standard rate, similar to the Front of House team. Contracts are reviewed annually in order to offer the best terms of pay to our Security Officers. In order to close the gap between our female security officers and our male front of house, roles are being advertise to showcase our diversity and success stories of female security officers and front of house male employees, to break the taboo against the stereotype. A general conception is that the security industry is male dominated, however over the last year, we have seen a rise in licenced female workers and female management within the industry and SmartSec Solutions Ltd. Vice versa it is understood that the front of house industry is female dominated, which this report also identifies, however we will be working on advertising under different positions, promoting progression opportunities to increase engagement with males.